Code No: E-12421/PCI

FACULTY OF PHARMACY

M.Pharmacy I-Semester (PCI) (Common to all) (Backlog) Examination, November-2023

Tiı	ne:	Subject: Modern Pharmaceutical Analytical Techniques 3 Hours Max. Marks:	75
No	ote:	Answer any Five Questions. All Questions carry Equal marks.	
1.		Explain the electronic transitions with suitable examples State and explain Beer- Lambert's law. Add a note on the deviations from Beer's law. (6-	+9)
2.		Explain the sampling techniques in IR spectroscopy. What are the applications of IR spectroscopy (9-	+6)
3.		What is the principles of flame photometrty? Explain the instrumentation.What are the factors affecting fluorescence?(9-	+6)
4.		Explain chemical shift and the factors affecting chemical shift ? Draw a schematic NMR spectrum and explain splitting α signal intensity. (10-	+5)
5.		ith a neat labelled diagram, explain MS instrumentation. Draw MS spectrum for any two pmpounds α explain its peaks.	C
6.		Classify the ionization techniques in MS. Explain any three methods in detail. Explain the fragmentation rules in MS. (9-	+6)
7.		Explain HPLC instrumentation with a labelled diagram. Explain the factors affecting resolution & peak symmetry. (8-	+7)
8.	a) b)		+7)

Code No: E-12429/PCI



FACULTY OF PHARMACY

M. Pharmacy (Pharmacology) I Semester (PCI) (Backlog) Examination,

November 2023

Subject: Pharmacological and Toxicological Screening Methods - I

Time: 3 Hours

Max. Marks: 75

Note: Answer any five questions. All questions carry equal marks.

1.	a) Describe in detail about regulations for laboratory animal care as per CPCSEA guidelines.b) Discuss the principle and applications of bioassay	[10] [5]
2.	List out and explain in detail any two screening methods of following classes of drugs: a) Anxiolytics b) Drugs for Alzheimer's disease	[7] [8]
3.	Describe the screening methods used to evaluate a compound fora) Anti-inflammatory activityb) Anti-asthmatic activity	[8] [7]
4.	Define diabetes. List out the methods available to induce diabetes experimentally and describe streptozotocin induced method.	[15]
5.	Define immunoassay. Outline principles of immunoassay and describe different types of immunoassay.	[15]
6.	Write short notes on: a) Alternate animal experiments b) Immunoassay of digoxin	[7] [8]
7.	Define Parkinsonism. Enlist the models available to screen drugs for Parkinsonism and describe any two methods.	[15]
8.	Describe the preclinical screening procedures for the following: a) Hepatoprotective agents b) Antifertility agents	[9] [6]



Code No: E-12428/PCI

FACULTY OF PHARMACY M. Pharmacy (Pharmacology) I Semester (PCI) (Backlog) Examination, November 2023 Subject: Advanced Pharmacology – I

Time: 3 Hours

Max. Marks: 75

Note: Answer any five questions. All questions carry equal marks. 1. a) Write a note on drug absorption process. [7] b) Describe in detail about G-Proteins. [8] 2. a) Discuss the pharmacology of dopamine. [8] b) Explain in brief about role of histamine transmission in CNS [7] 3. a) Classify cholinergic agents. Write the pharmacology of acetylcholine. [8] b) Write a note on NANC. [7] 4. a) Classify antipsychotics. Write the pharmacology of haloperidol. [8] b) Write a note on local anesthetics. [7] 5. a) Write a note on digoxin and nitroglycerine. [10] b) Write a note on heparine. [5] 6. a) Explain in brief about significance of protein binding. [6] b) Write the physiological role of nuclear receptors. [9] 7. a) Describe the pharmacology of adrenaline. [10] b) Write a note on diazepam. [5] 8. a) Explain about the anti-platelet drugs. [10] b) Write a note on opioid receptors. [5]



Code No: E-12430/PCI

FACULTY OF PHARMACY

M. Pharmacy (Pharmacology) I Semester (PCI) (Backlog) Examination,

November 2023

Subject: Cellular and Molecular Pharmacology

Time: 3 Hours

Max.Marks:75

Note: Answer any five questions. All questions carry equal marks.

- 1. (a) Discuss about tissue necrosis and autophagy.(b) Explain how cell cycle will be regulated.
- 2. (a) Write a descriptive note on G protein coupled receptors.(b) Write a brief note on Cyclic AMP signaling pathway.
- 3. (a) Write a note on JAK and STAT signaling pathway.(b) Enlist various gene transfer techniques with its applications.
- 4. (a) Write a note on principle and applications of genomic tools.(b) Explain in detail principle and applications of recombinant DNA technology.
- 5. (a) Discuss the principle and applications of PCR and DNA electrophoresis.(b) Give the applications of metabolomics and nutrigenomics.
- 6. Write a descriptive note on immunotherapeutic with its significance in clinical practice.

- 7. (a) Write a note on glucose uptake and calcium influx assay.(b) Write a note on various types of cell culture techniques.
- 8. (a) Explain principle and applications of flow cytometry.(b) Write a note on biosimiliars and cryopreservation.



FACULTY OF PHARMACY M. Pharmacy I Semester (PCI) (Common to all) (Main & Backlog) Examination, May 2023 Subject: Modern Pharmaceutical Analytical Techniques Time: 3 Hours Max. Marks: 75 Note: Answer any Five Questions. All Questions carry Equal marks. 1. a) With a neat labelled diagram explain UV/Visible instrumentation. b) What are the criteia in the solvent selection for UV spectroscopy? Give examples for solvents. What is meant by solvent effect? (9+6)2. a) Explain the Principle, advantages and instrumentation of FTIR with a neat labelled diagram. b) Explain the molecular vibrations in IR spectroscopy. (10+5)3. a) Explain the principle of fluorescence. Add a note on guenching effect b) With a diagram explain the instrumentation for AAS. (8+7)4. a) Explain the principle of proton NMR spectroscopy. b) Explain the spin-spin coupling in NMR spectroscopy with suitable example. (7+8) 5. a) Explain the principle of mass spectroscopy. b) Explain any two mass analysers used in MS in detail. (7+8)6. a) Explain GC instrumentation with a labelled diagram. b) Explain the applications of XRD technique. (9+6)

- 7. a) Explain the instrumentation & working of HPLC. (8+7)
 b) Explain the factors affecting resolution & Peak symmetry.
- 8. Define and classify the electrophoretic techniques. Explain the principle and applications of gel electrophoresis. (15)



Code No: E-12304/PCI

FACULTY OF PHARMACY M. Pharmacy (Pharmacology) I-Semester (PCI) (Main & Backlog) Examination, May 2023

Subject: Advanced Pharmacology-I

Time: 3 Ho	ours Ma	IX Marks: 75
Note: Ans	wer Any Five Questions. ALL Questions carry Equal Marks.	\sim
,	e a note on drug metabolism process. cribe in detail about ion channel receptors.	[7]
,	cuss the pharmacology of atropine. Iain in brief about role of GABA transmission in CNS.	[8] [7]
,	ssify anti-adrenergic drugs. Write the pharmacology of propranolo e a note on cholinesterase inhibitors.	l. [2+8] [5]
	ssify anti-anginal agents. Write the pharmacology of nitroglycerine e a note on verapamil.	e. [2+6] [7]
,	e the pharmacology of histamine. e a note on prostaglandins.	[10] [5]
, ,	lain the pharmacology of morphine. te the physiological role of G-Proteins.	[10] [5]
•	cribe the pharmacology of phenytoin sodium. The a note on ondansetron.	[10] [5]
<i>,</i> .	lain the pharmacology of heparin. The a note on HMG- COA reductase inhibitors.	[10] [5]



Code No: E-12305/PCI

FACULTY OF PHARMACY M. Pharmacy (Pharmacology) I Semester (PCI) (Main & Backlog) Examination, May 2023 Subject: Pharmacological and Toxicological Screening Methods - I Time: 3 Hours Max. Marks: 75 Note: Answer any five questions. All questions carry equal marks. 1. a) Discuss briefly about the euthanasia techniques of experimental animals. [8] b) Discuss about the role of animals in experimental pharmacology. [7] 2. Define Alzheimer's disease. Enlist the models available to screen drugs for Alzheimer's disease and explain any two methods. [15] 3. Describe the screening methods for the evaluation of the following activities of a compound: a) Antifertility activity [7] b) Anti-ulcer activity [8] 4. What is hypertension? List out the methods available for induction of hypertension and describe three models in the screening of antihypertensive agents. [15] 5. Explain the in vitro and in vivo screening methods for immunomodulators. [15] 6. Write short notes on: a) Immunoassay of insulin [8] b) Alternate animal experiments [7] 7. Define diuretics. Enlist the models available to screen diuretics and explain any two methods. [15] 8. List out the methods available to induce inflammation and describe one acute and one chronic model in the screening of anti-inflammatory agents. [15]

Code No: E-12306/PCI



FACULTY OF PHARMACY M. Pharmacy (Pharmacology) I - Semester (PCI) (Main & Backlog) Examination,			
	May 2023 Subject: Cellular and Molecular Pharmacology		
Tin	Time: 3 Hours Max. Marks: 75		
Not	te: Answer any five questions. All questions carry equal mark		
1.	(a) Write about the Genome organization. Add a note on humanisation antiboo therapy.	ly [9]	
	(b) Discuss about intrinsic and extrinsic pathways of apoptosis.	[6]	
2.	(a) Define cell signaling. Write a note on tyrosine kinase receptors and nuclear receptors.(b) Write briefly about gene mapping-&-Gene sequencing.	[10] [5]	
3.	Define gene therapy. Enlist various types of gene transfer techniques with clin applications.	ical [15]	
4.	(a) Write the application of DNA electrophoresis.(b) What are the principles involved in genomic & proteomic tools.	[7] [8]	
5.	 (a) Discuss the importance of , PCR & Western blotting in pharmacy. (b) Define pharmacogenomics. Add a note on genetic variation and its role in health or pharmacology. 	[8] [7]	
6.	What are the various types of immunotherapeutic. Discuss its significance in clinical practices.	[15]	
7.	(a) Define cell culture media. Add a note on various types of cell culture.(b) Discuss the Genetic variation in drug transporters.	[9] [6]	
8.	(a) Discuss the principle and application of flow cytometry.(b) Write about the glucose uptake assay-&-Biosimilars.	[9] [6]	



Code No. E-12084/PCI

FACULTY OF PHARMACY

M. Pharmacy (Common to All) I - Semester (PCI) (Backlog) Examination, December 2022

Subject: Modern Pharmaceutical Analytical Techniques

Time: 3 Hours

Max. Marks: 75

Note: Answer any five questions. All questions carry equal marks.

- 1 (a) With a neat labelled diagram explain UV/Visible spectrophotometer instrumentation.
 - (b) What are the applications of UV spectroscopy?
- 2 (a) Explain the molecular vibrations in IR.(b) Write the sampling methods in IR spectroscopy.
- 3 (a) Explain the principle of fluorescence.(b) With a diagram explain the instrumentation for flame photometry.
- 4 (a) Explain the principle of proton NMR spectroscopy.
 (b) Explain the following in NMR spectroscopy: Shielding and deshielding, chemical shift.
- 5 (a) Explain the principle of mass spectroscopy.(b) Explain any two mass analysers used in MS in detail.
- 6 (a) Explain GC instrumentation with a labelled diagram. Add a note on the different types of GC columns.
 - (b) List and explain any 2 GC detectors.
- 7 (a) Explain Braggs equation and derive the equation.(b) Explain the principle and types of Paper electrophoresis.
- 8 (a) Explain the principle and applications of ELISA?(b) Explain the principle and applications of capillary electrophoresis.



Code No. E-12093/PCI

FACULTY OF PHARMACY M. Pharmacy (Pharmacology) I - Semester (PCI) (Backlog) Examination, December 2022 Subject: Cellular and Molecular Pharmacology

Time: 3 Hours

Max. Marks: 75

Note: Answer any five questions. All questions carry equal marks.

- 1 (a) Define Cell biology. Write a note on structure and function of cell and its organelles.
 - (b) Importance of cell cycle and its regulation.
- 2 (a) Define cell signaling. Write a note on G-protein coupled receptors.(b) Write briefly a note on secondary messenger.
- 3 Define gene therapy. Enlist various types of gene transfer techniques with clinical applications.
- 4 (a) Write the application of recombinant DNA technology.(b) What are the principles involved in genomic & proteomic tools.
- 5 (a) Discuss the importance of PCR & Western blotting in pharmacy.
 (b) Define pharmacogenomics. Add a note on application of genomics & nutrigenomics.
- 6 What are the various types of immunotherapeutic? Discuss its uses in clinical practices.
- 7 (a) Define cell culture media. Add a note on various types of cell culture.(b) Discuss the principle and application of cell viability assay.
- 8 (a) Discuss the principle and application of flow cytometry.(b) Write the significance of biosimilars.

Code No. E-12091/PCI



FACULTY OF PHARMACY M. Pharmacy (Pharmacology) I Semester (PCI) (Backlog) Examination, December 2022

Subject: Advanced Pharmacology – I

Max. Marks: 75

Note: Answer any five questions. All questions carry equal marks.

- 1 (a) Define the term metabolism and write a note on drug metabolism process.(b) Describe about the concept of linear and nonlinear pharmacokinetics.
- 2 (a) Discuss the physiological role of histamine transmission in CNS.(b) Explain in brief about role of serotonin transmission in CNS.
- 3 (a) Classify Parasymapthomimitics. Write the pharmacology of acetylcholine.(b) Write a note on NANC.
- 4 (a) Classify antiepileptic agents. Write the pharmacology of phenytoin.(b) Describe the pharmacology of chlorpromazine.
- 5 (a) Classify anti-ischemic agents and write the pharmacology of organic nitrates.(b) Write a note on heparin and warfarin.
- 6 (a) Explain in brief about BBB.(b) Write the physiological role of enzyme linked receptors.
- 7 (a) Describe the pharmacology of isoprenaline and dobutamine.(b) Write a note on lithium carbonate.
- 8 (a) Explain about the pathological role of prostaglandins and opioid autacoids.(b) Write a note on 5-HT antagonists.



Time: 3 Hours



Code No. E-12092/PCI

FACULTY OF PHARMACY

M. Pharmacy (Pharmacology) I - Semester (PCI) (Backlog) Examination, December 2022

Subject: Pharmacological and Toxicological Screening Methods - I

Time: 3 Hours

Max. Marks: 75

Note: Answer any five questions. All questions carry equal marks.

- 1 (a) Describe in detail about regulations for laboratory animal care as per CPCSEA guidelines.
 - (b) Discuss about the applications of animals in experimental pharmacology.
- 2 Define epilepsy. List out the methods available to induce epilepsy and describe any three models in the screening of antiepileptics.
- 3 Describe the screening methods for the evaluation of the following activities of a compound:
 - (a) Antifertility activity
 - (b) Analgesic activity
- 4 What is Diabetes? List out the methods available for induction of diabetes experimentally. Discuss alloxan and streptozotocin induced methods for the screening of antidiabetic agents.
- 5 Define immunoassay. Outline principles of immunoassay and describe different types of immunoassays.
- 6 Write short notes
 - (a) Immunoassay of digoxin
 - (b) Alternate animal experiments
- 7 Define inflammation. List out the methods available to induce inflammation and describe one acute and chronic model in the screening of antiinflammatory agents.
- 8 List out and explain in detail any two screening methods of following classes of drugs
 - (a) Diuretics
 - (b) Antiatherosclerotic agents

Code No. D-8261/PCI



FACULTY OF PHARMACY M. Pharmacy I - Semester (Common to All) (PCI) (Main & Backlog) Examination, May 2022

Subject: Modern Pharmaceutical Analytical Techniques Max. Marks: 75

Time: 3 Hours

Note: Answer any five questions.

 $(5 \times 15 = 75 \text{ Marks})$

- 1 (a) State and explain Beer-Lambert's Law. Add a note on the deviations from Beer's law.
 - (b) Explain the concept of chromophore, auxochrome and bathochromic shift with suitable examples.
- (a) Explain the instrumentation of FTIR with a neat labelled diagram. Add a 2 note on the advantages of FTIR.
 - (b) Explain the mplecular vibrations in IR.
- 3 (a) What is the principle AAS? Explain the instrumentation. (b) List the differences between AAS and flame photometry.
- 4 What is the significance of chemical shift? What are the factors affecting chemical shift? Name the internal standard and justify its selection as internal standard in NMR spectroscopy.
- 5 What is the principle of Mass Spectrometry? With a neat labelled diagram briefly explain the components of MS instrumentation.
- 6 (a) Classify the ionization techniques in MS. Explain any three methods in detail.
 - (b) Define Base peak, molecular ion peak and metastable ion.
- 7 (a) Explain the principle of X-ray diffraction. (b) Explain HPLC instrumentation with a labelled diagram.
- 8 (a) Explain the experimental set up required for gel electrophoresis. (b) Describe the principle and applications of RIA.



Code No. D-8270/PCI

FACULTY OF PHARMACY

M. Pharmacy (Pharmacology) I-Semester (PCI) (Main & Backlog) Examination, May 2022

Subject: Cellular and Molecular Pharmacology

Time: 3 Hours

Max. Marks: 75

Note: Answer any five questions.

(5 x 15 = 75 Marks)

- 1 (a) Write about the Genome organization. Add a note on gene expression and its regulation.
 - (b) Discuss about necrosis and autophagy.
- 2 (a) Define cell signaling. Write a note on G-protein coupled receptors.(b) Write briefly about cyclic AMP signaling pathway.
- 3 Define gene therapy. Enlist various types of gene transfer techniques with clinical applications.
- 4 (a) Write the application of recombinant DNA technology.(b) What are the principles involved in genomic & proteomic tools.
- 5 (a) Discuss the importance of ELISA & Western blotting in pharmacy.(b) Define pharmacogenomics. Add a note on genetic variation and its role in health or pharmacology.
- 6 What are the various types of immunotherapeutics? Discuss its significance in clinical practices.
- 7 (a) Define cell culture media. Add a note on various types of cell culture.(b) Discuss the principle and application of cell viability assay.
- 8 (a) Discuss the principle and application of flow cytometry.(b) Write about the glucose uptake assay.



Code No. D-8269/PCI

FACULTY OF PHARMACY

M. Pharmacy (Pharmacology) I-Semester (PCI) (Main & Backlog) Examination,

May 2022

Subject: Pharmacological and Toxicological Screening Methods – I

Time: 3 Hours

Max. Marks: 75

Note: Answer any five questions.

(5 x 15 = 75 Marks)

- 1 (a) Define and Discuss principle and applications of bioassays.(b) Discuss briefly about the euthanasia techniques of experimental animals.
- 2 Define Parkinsonism. Enlist the models available to screen drugs for Parkinsonism and explain any two methods.
- 3 Describe the preclinical screening procedures for the following:
 (a) Aphrodisiacs
 (b) Anti-asthmatics.
- 4 Define hypertension. List out the methods available to induce hypertension and describe three models in the screening of antihypertensive agents.
- 5 Explain the in vitro and in vivo screening methods for immunomodulators.
- 6 List out and explain in detail any two screening methods of following classes of drugs:
 - (a) Noontropics
 - (b) Anxiolytics
- 7 Define ulcer. Enlist the in vitro and in vivo preclinical models of antiulcer drugs and describe any two models.
- 8 Describe the screening methods for the evaluation of a compound for:
 - (a) Anticancer agents
 - (b) Hepatoprotective agents.

Code No. D-8268/PCI

FACULTY OF PHARMACY

M. Pharmacy (Pharmacology) I-Semester (PCI) (Main & Backlog) Examination,

May 2022

Subject: Advanced Pharmacology – I

Time: 3 Hours

Max. Marks: 75

Note: Answer any five questions.

(5 x 15 = 75 Marks)

- 1 (a) Define the term absorption and write a note on drug absorption process.
 - (b) Describe about the ion-channel receptors.
- 2 (a) Discuss the physiological role of dopamine transmission in CNS.(b) Explain in brief about role of GABA transmission in CNS.
- 3 (a) Classify Sympatholytics. Write the pharmacology of propranolol.(b) Write a note on peripherally acting skeletal muscle relaxants.
- 4 (a) Classify general anaesthetics. Write the pharmacology of halothane.(b) Describe the pharmacology of morphine.
- 5 (a) Classify diuretics and write the pharmacology of thiazide diuretics.(b) Write a note on anti-platelet drugs.
- 6 (a) Explain in brief about protein binding of drugs.(b) Write the physiological role of G-Protein coupled receptors.
- 7 (a) Describe the pharmacology of prazocin and esmolol.(b) Write a note on imipramine.
- 8 (a) Explain about the pathological role of histamine and Kinins.(b) Write a note on digoxin.



Code No. D8001/PCI

FACULTY OF PHARMACY M. Pharmacy I Semester (PCI) (Suppl) Examination, December 2021 (COMMON TO ALL)

Subject: Modern Pharmaceutical Analytical Techniques

Time: 2 Hours

Max. Marks: 75

Note: Answer any three questions. All questions carry equal marks.

(3 x 25 = 75 Marks)

- 1 (a) State and explain Beer-Lambert's law. Add a note on the deviations from Beer's law.
 - (b) Explain the electronic transitions in UV spectroscopy.
- 2 (a) Explain the principle and instrumentation of FTIR with a neat labelled diagram.
 - (b) Explain the named advantages of FTIR.
 - (c) What are the major differences between Dispersive instruments and FTIR?
- 3 (a) What is the principle of Fluorescence? Explain the radiative and non radiative pathways of relaxation.
 - (b) Add a note on the factors affecting fluorescence.
- 4 (a) Explain NMR instrumentation with a diagram.(b) Briefly explain shielding and deshielding with suitable example.
- 5 (a) What is the principle of MS? With a neat labelled diagram briefly explain the components of MS instrumentation.
- 6 (a) Classify the ionization techniques in MS. Explain any three methods in detail.(b) Define Base Peak, molecular ion peak and metastable ion.
- 7 (a) Explain GC instrumentation with a labelled diagram.(b) What are the applications of HPLC?
- 8 (a) Explain the experimental set up required for capillary electrophoresis.(b) Describe the principle and application of ELISA.



Code No. D8009/PCI

FACULTY OF PHARMACY

M. Pharmacy (Pharmacology) I-Semester (PCI) (Suppl.) Examination, December 2021

Subject: Pharmacological and Toxicological Screening Methods – I

Time: 2 Hours

Max. Marks: 75

Note: Answer any three questions. All questions carry equal marks. (3 x 25 = 75 Marks)

- 1 (a) Describe in detail about regulations for laboratory animal care as per CPCSEA guidelines.
 - (b) Discuss briefly about the applications of transgenic animals.
- 2 List out and explain in detail any two screening methods of following classes of drugs.
 - (a) Drugs for Alzheimer's disease
 - (b) Antidepressants
- 3 Describe the screening methods used to evaluate a compound for
 - (a) Anti-inflammatory activity
 - (b) Antiulcer activity
- 4 Define hypertension. List out the methods available to induce hypertension and describe three models in the screening of antihypertensive agents.
- 5 Define immunoassay. Out line principles of immunoassay and describe different types of immunoassay.
- 6 Write short notes on:
 - (a) Immunoassay of digoxin
 - (b) Alternate animal experiments
- 7 Define epilepsy. Enlist the in vitro and in vivo preclinical models of antiepileptic drugs and describe any two models.
- 8 Describe the preclinical screening procedures for the following:
 - (a) Antifertility agents
 - (b) Hepatoprotective agents

Code No. D8008/PCI



FACULTY OF PHARMACY M. Pharmacy (Pharmacology) I-Semester (PCI) (Suppl.) Examination, December 2021

Subject: Advanced Pharmacology- I

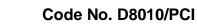
Time: 2 Hours

Max. Marks: 75

Note: Answer any three questions. All questions carry equal marks. (3 x 25 = 75 Marks)

- 1 (a) Write a note on drug excretion process.(b) Describe in detail about enzyme linked receptors.
- 2 (a) Discuss the pharmacology of acetylcholine.(b) Explain in brief about role of glycine transmission in CNS.
- 3 (a) Classify anti-adrenergic drugs. Write the pharmacology of propranolol.(b) Write a note on cholinesterase inhibitors.
- 4 (a) Classify anti-anginal agents. Write the pharmacology of nitroglycerine.(b) Write a note on verapamil.
- 5 (a) Write the pharmacology of histamine.(b) Write a note on prostaglandins.
- 6 (a) Explain the pharmacology of morphine.(b) Write the physiological role of G-Proteins.
- 7 (a) Describe the pharmacology of phenytoin sodium.(b) Write a note on ondansetron.
- 8 (a) Explain the pharmacology of heparin.(b) Write a note on HMG-COA reductase inhibitors.

* * *



FACULTY OF PHARMACY

M. Pharmacy (Pharmacology) I-Semester (PCI) (Suppl.) Examination, December 2021

Subject: Cellular and Molecular Pharmacology

Time: 2 Hours

Max. Marks: 75

- Note: Answer any three questions. All questions carry equal marks. (3 x 25 = 75 Marks)
- 1 (a) Define genome organization. Write a note on gene expression and its regulation.
 - (b) Importance of gene mapping & sequences.
- 2 (a) Define cell signaling. Write a note on G-protein coupled receptors.
 - (b) Write brief note on secondary messenger.
- 3 Define Gene Therapy. Enlist various types of gene transfer techniques with clinical applications.
- 4 (a) Write the application of recombinant DNA technology.(b) What are the principles involved in genomic & proteomic tools.
- 5 (a) Discuss the importance of ELISA & Western blotting in pharmacy.(b) Define pharmacogenomics. Add a note on application of genomics & proteomics.
- 6 What are the various types of immunotherapeutics. Discuss its uses in clinical practices.
- 7 (a) Define Cell Culture Media. Add a note on various types of cell culture.(b) Discuss the principle and application of cell viability assay.
- 8 (a) Discuss the principle and application of flow cytometry.(b) Write the application of biosimilars.

* * *



FACULTY OF PHARMACY M.Pharmacy I Semester (PCI) (Main & Backlog) Examination, July 2021 (COMMON TO ALL)

Subject: Modern Pharmaceutical Analytical Techniques

Time: 2 Hours

Max. Marks: 75

Note: Answer any three from the following questions.

(3 x 25 = 75 Marks)

- 1 (a) With a neat labelled diagram explain UV/Visible instrumentation.
 - (b) Briefly explain the electronic transitions with examples.
- 2 (a) Explain the molecular vibrations in IR.
 - (b) Write the sampling methods in IR spectroscopy.
- 3 (a) Explain the principle of flame photometry.
 - (b) With a diagram explain the instrumentation for flame photometry.
 - (c) List some metals that can be analysed by flame photometry.
- 4 (a) Explain the principle of proton NMR spectroscopy.
 - (b) What is the significance of chemical shift? What are the factors affecting chemical shift?
 - (c) What is the internal standard used in NMR spectroscopy? Why it is selected as internal standard?
- 5 (a) List and explain the steps in MS.(b) What are the mass analysers used in MS? Explain any two in detail.
- 6 (a) Explain HPLC instrumentation with a labelled diagram.
 - (b) List and explain any 2 GC detectors.
- 7 (a) Explain Bragg's equation and derive the equation.
 - (b) Explain the principle and the materials required for Paper electrophoresis.
- 8 (a) Explain the principle and types of RIA?(b) Briefly explain Zone electrophoresis and Moving boundary electrophoresis.



Code No. 12131/PCI

FACULTY OF PHARMACY

M. Pharmacy (Pharmacology) I-Semester (PCI) (Main & Backlog) Examination, July 2021

Subject: Pharmacological and Toxicological Screening Methods – I

Time: 2 Hours

Max. Marks: 75

Note: Answer any three questions. (3 x 25 = 75 Marks)

- 1 (a) Define and discuss principles and applications of bioassays.(b) Discuss about the role of animals in experimental pharmacology.
- 2 Define Parkinsonism. Enlist the models available to screen drugs for Parkinsonism and explain any two methods.
- 3 Describe the screening methods for the evaluation of the following activities of a compound:
 - (a) Anti-asthmatic activity
 - (b) Analgesic activity
- 4 What is Diabetes? List out the methods available for induction of diabetes experimentally. Discuss streptozotocin induced method for the screening of antidiabetic agents.
- 5 Explain the in vitro and in vivo screening methods for immunomodulators.
- 6 Write short notes on:(a) Immunoassay of insulin(b) Alternate animal experiments
- 7 Discuss the in vitro and in vivo techniques for screening of Anticancer agents.
- 8 List out the methods available to induce inflammation and describe one acute and one chronic model in the screening of anti-inflammatory agents.

* * *

Code No. 12130/PCI



FACULTY OF PHARMACY M.Pharmacy (Pharmacology) I Semester (PCI) (Main & Backlog) Examination, July 2021

Subject: Advanced Pharmacology-I

Time: 2 Hours

Max. Marks: 75

Note: Answer any three of the following questions.

(3 x 25 = 75 Marks)

- 1 (a) Write a note on drug distribution process.
 - (b) Describe in detail about G-Protein receptors.
- 2 (a) Discuss the pharmacology of GABA.(b) Explain in brief about role of glutamate transmission in CNS.
- 3 (a) Classify anti-cholinergics. Write the pharmacology of atropine.(b) Write a note on ANS.
- 4 (a) Classify anti-hypertensive's. Write the pharmacology of furosemide.(b) Write a note on quinidine.
- 5 (a) Write a note on antihistamines.(b) Write a note on serotonin.
- 6 (a) Explain in brief about significance of protein binding.(b) Write the physiological role of nuclear receptors.
- 7 (a) Describe the pharmacology of adrenaline.(b) Write a note on diazepam.
- 8 (a) Explain about the anti-platelet drugs.
 - (b) Write a note on opioid receptors.

SNVPMV Library



FACULTY OF PHARMACY

M. Pharmacy (Pharmacology) I-Semester (PCI) (Main & Backlog) Examination, August 2021

Subject: Cellular and Molecular Pharmacology

Time: 2 Hours

Max. Marks: 75

Note: Answer any three questions. (3 x 25 = 75 Marks)

- 1 (a) Write the sequence of events involved in cell cycle and how it is regulated.(b) Discuss about necrosis and autophagy.
- 2 (a) Define cell signaling. Write a note on G-protein coupled receptors.(b) Write briefly about cyclic AMP signaling pathway.
- 3 Define Gene Therapy. Enlist various types of gene transfer techniques with clinical applications.
- 4 (a) Write the application of recombinant DNA technology.(b) What are the principles involved in genomic & proteomic tools.
- 5 (a) Discuss the importance of ELISA & Western blotting in pharmacy.(b) Define pharmacogenomics. Add a note on application of nutrigenomics.
- 6 What are the various types of immunotherapeutics. Discuss its uses in clinical practices.
- 7 (a) Define cell culture media. Add a note on various types of cell culture.(b) Discuss the principle and application of cell viability assay.
- 8 (a) Discuss the principle and application of flow cytometry.(b) Write the application of biosimilars.

* * *



Code No: 6346/PCI

FACULTY OF PHARMACY

M. Pharmacy (Pharmacology) I-Semester (PCI) (Suppl.)

Examination, November 2019

Subject : Cellular and Molecular Pharmacology

Time: 2 Hours

Note: Answer any Three questions.

a) Explain intrinsic and extrinsic pathways of apoptosis b) Explain cell necrosis in detail

- 2. a) What are secondary messengers.
 - b) Give detail classification of receptor.
- 3. a) What is the importance of RNA e micro RNAb) Explain in detail various intra cellular signaling pathways.
- 4. a) Explain principle and application of DNA electrophoresis.b) Give various clinical applications of gee therapy.
- 5. a) Write a note on ELISA ad western blotting technique.b) Explain recombinant DNA technology.
- 6. a) Explain how drug polymorphism will affect drug metabolism.b) Write a note on proteomics and genomic
- 7. a) Explain in detail immunotherapeutics and its types.
 - b) What are the basic equipments used in cell culture lab.
- 8. a) Give the principle and application of cell viability assay & glucose take assay.b) Explain principle and application of how cytometry.

Max. Marks: 75 (3 x25=75 Marks)



Code No. 6345/PCI

FACULTY OF PHARMACY

M. Pharmacy (Pharmacology) I-Semester (PCI) (Suppl.)

Examination, November 2020

Subject : Pharmacological and Toxicological Screening Methods - I

Time: 2 Hours

Max. Marks: 75

Note: Answer any Three questions.

(3 x 25 = 75 Marks)

- 1. a) Define Bioassay. Discuss the principle and methods of bioassay.
 - b) Discuss about euthanasia of experimental animals.
- 2. Define epilepsy. List out the methods available to induce epilepsy and describe any three models in the screening of antiepileptics.
- 3. Describe the preclinical screening procedures for the following:
 - a) Aphrodisiacs
 - b) Anti ulcer drugs
- 4. Discuss the *in vitro* and *in vivo* techniques for screening of anticancer agents.
- 5. Define immunoassay. Outline principles of immunoassay and describe different types of immunoassays.
- 6. Define inflammation. List out the methods available to induce inflammation and describe one acute and one chronic model in the screening of anti-inflammatory agents.
- 7. Describe the screening methods for the evaluation of a compound for
 - a) Anxiolytics.
 - b) Antiarrythmics.
- 8. Define hypertension. List out the methods available to induce hypertension and describe three models in the screening of antihypertensive agents.

CODE NO: 6102/PCI



FACULTY OF PHARMACY

M. Pharmacy I – Semester (Main & Backlog) Examination, January 2020 (Common Paper for all Except Pharmacy Practice)

Subject : Modern Pharmaceutical Analytical Techniques

	Time: 3 Hours Max. Mark	s: 75
	Note: Answer any Five Questions. All Questions Carry Equal Marks.	>
1.	 (a) State and explain Beer- Lambert's law. Add a note on the deviations from B law. (b) Explain solvents and the selection criteria for UV/Visible spectroscopy. (c) What is solvent shift? 	eer's 8 4 3
2.	(a) Explain the principle and instrumentation of FTIR with a neat labelled diagram.(b) Explain about the sampling techniques and applications of FR spectrosco	8 ору 7
3.	 (a) What is the principle of Fluorescence? Explain the radiative and non radia pathways of relaxation. (b) Add a note on the factors affecting fluorescence and quenchers in fluorescence. (c) What are the criteria for a molecule to exhibit the phenomena of Fluorescence. 	ative 7 6 2
4.	 (a) Explain the principle of proton NMR spectroscopy. (b) What is the significance of chemical shift. What are the factors affecting chemical shift ? (c) Explain about spin-spin crippling and it's importance in NMR 	5 6 4
5.	(a) Classify the ionization techniques in MS. Explain any three methods in detail.(b) Differentiate between Base peak and molecular ion peak.	12 3
6.	(a) Explain HPLC instrumentation.(b) What are the applications of HPLC?	10 5
7.	(a) Explain Braggs equation and derive the equation.(b) What is the principle involved in rotating crystal technique?	8 7
8.	Explain the principle, working and applications of (a) Capillary electrophoresis (b) Gel electrophoresis	7 ^{1/2} 7 ^{1/2}

Code No: 6117/PCI

FACULTY OF PHARMACY

M. Pharmacy (Pharmacology) I – Semester (PCI) (Main & Backlog) Examination,

February 2020

Time: 3 Hours

Or.

Subject: Advanced Pharmacology-I

Max.Marks:75

Note: Answer any five questions. All questions carry equal marks.

 a) Write a note on drug absorption process. b) Describe in detail about ion-channel receptors. 	7 8
2. a) Discuss the pharmacology of dopamine.b) Explain in brief about role of glycine transmission in CNS.	87
3. a) Classify anti-depressants. Write in brief about imipramine.b) Write a note on paracetamol.	(2+ 8) 5
4. a) Classify diuretics. Write the pharmacology of spirinolactone.b) Write a note on digoxin.	(2+6) 7
5. a) Write a note on prostaglandins.b) Write a note on cetrizine.	(4+4) 7
6. a) Explain in brief about significance of protein binding.b) Write the physiological role of G-protein receptors.	(4+4) 7
7. a) Describe the pharmacology of phenylephrine.b) Write a note on phenytoin and fluoxetine.	7 (4+4)
8. a) Explain about the fibrinolytics.b) Write a note on opioid autacoids.	7 8

Code No: 6119/PCI

Max. Marks: 75



M. Pharmacy (Pharmacology) I-Semester (PCI) (Main & Backlog) Examination, January 2020

Subject: Cellular and Molecular Pharmacology

Time: 3 Hours

10r

	Note: Answer any Five questions. All questions carry equal marks	
1.	a) Explain cell cycle and its regulation.b) Explain in detail various cell organelles.	8 7
2.	a) What do you understand by the term tissue necrosis and autophagy.b) Write a note on G-protein coupled receptors.	8 7
3.	a) Explain in detail CAMP, CGMP, IP3 and NO.b) Explain in detail JAK and STAT signaling pathways.	10 5
4.	 a) Explain principle and application of micro array technique. b) Give various recent advances in Gene therapy. 	8 7
5.	a) Explain recombinant DNA technology.b) Write a note on cloning of diseased gene.	8 7
6.	a) Explain the role of genetic variation in heath/pharmacology.b) Write a note on proteomics and metabolomics.	7 8
7.	a) Explain in detail immunotherapeutics with its types.b) Explain various techniques used for isolation of animal cells.	10 5
8.	a) Write a note on flow cytometry and cryopreservation.b) Write a note on Biosimilars.	10 5



M. Pharmacy (Pharmacology) I-Semester (PCI) (Main & Backlog) Examination,

January 2020

Subject: Pharmacological and Toxicological Screening Methods - I

Time: 3 Hours Max. Marks:		ks: 75
	Note: Answer Any Five Questions. All Questions Carry Equal Marks.	
1	 (a) Describe in detail about regulations for laboratory animal care as per CPCSEA Guidelines. (b) Enlist the applications of transgenic animals in preclinical research. 	10 5
2	Define memory. List out the animal models for evaluating the test drug for improving memory and describe any three models.	15
3	Describe the preclinical screening procedures for the following: (a) Antifertility agents (b) Analgesics	8 7
4	Define diabetes. List out the methods available to induce diabetes and describe three models in the screening of anti-diabetic agents.	15
5	Explain the in vitro and in vivo screening methods for immunomodulators.	15
6	Write short notes on: (a) Alternate animal experiments (b) Immunoassay for digoxin	7 8
7	Describe the screening methods for the evaluation of the following activities of a compound (a) Hepatoprotective drugs (b) Anti ulcer agents	8 7
8	Describe the screening methods used to evaluate the therapeutic activity of the following: (a) Anti-asthmatics (b) Diuretics	8 7



Code No. 13303/PCI

FACULTY OF PHARMACY M. Pharmacy (Common paper for all Specialization) I-Semester (PCI) (Suppl.) Examination, August 2019

Ti	Subject : Modern Pharmaceutical Analytical Techniques me: 3 Hours Max. Marl	ks: 75
	Note: Answer any five questions. All questions carry equal marks.	
1	a) Write Beer-Lambert's law and derive the expression	5
	 b) Mention the different methods of quantitative analysis by uv-visible spectroscopy. Explain any one method in detail. 	10
2.	 a) Explain the interpretation procedure of IR spectra of different organic compounds in detail. With examples of schematic IR spectra. 	
	b) What is fluorescence? Write the factors affecting fluorescence.	5
3.	a) What is chemical shift? Write the factors influencing chemical shift?	8
	b) Write a note on FT-NMR.	7
4.	 a) Explain the instrumentations and working of mass spectrometer with schematic diagram. 	8
	 b) Write the fragmentation patterns of different organic compounds observed in mass spectroscopy. With the help of schematic mass spectra of a few compounds 	7
5.	Describe the components and working procedure of HPLC with a neat labeled block diagram.	15
6.	a) Write the principle, instrumentation and working of zone electrophoresis.	8
	b) Write the principle and theory of X-ray diffraction study using Brag's law	7
7.	a) Write the principle and instrumentation of flame photometry	7
	b) Write notes on any two GC detectors	8
8.	Explain the principle, equipment, procedure, advantages and applications of IR	
	Spectrophotometer	15



Code No: 13312/PCI

FACULTY OF PHARMACY

M. Pharmacy (Pharmacology) I - Semester (PCI) (Suppl.) Examination, Aug. 2019

Subject: Cellular and Molecular Pharmacology

Time: 3 Hours

Max. Marks: 75

Note: Answer any five questions. All questions carry equal marks.

1. a) Write a note on cell death, intrinsic and extrinsic pathways of apoptosis.	8M
b) Explain in detail necrosis and autophagy.	7M
2. a) What do you understand about intercellular cell signaling?	8M
b) Write descriptive notes on tyrosine kinase and G-protein coupled receptors.	7M
3. Explain in detail various types of gene transfer techniques with its clinical application).
Write about recent advances in gene therapy.	15M
4. a) Write a note on ELISA and western blotting techniques.	8M
b) What do you understand about recombinant DNA technology?	7M
5. a) Write a note on genetic variation in G protient coupled receptors.	8M
b) Explain in detail genomics and proteomics.	7M
6. a) Explain basic principle involved in recombinant DNA technology.	8M
b) How polymorphism of drug affect the metabolism.	7M
7. a) Write a descriptive note on immunotherapeutics.	8M
b) Explain various types of cell culture techniques.	7M
8. a) Write a note on principle and application of flow cytometry.	8M
b) Write notes on cryopreservation.	7M



Code No: 13310/PCI

FACULTY OF PHARMACY

M. Pharmacy (Pharmacology) - I Semester (PCI) (Suppl.) Examination Aug. 2019

Subject: Advanced Pharmacology-I

Time: 3 Hours

Max.Marks:75

Note: Answer any five questions. All questions carry equal marks.

- 1. a) Write a note on drug distribution.
 - b) Describe the role of G-Proteins in drug action.
- 2. a) Discuss the steps involved in neurotransmission.b) Explain in brief about role of histamine transmission in CNS.
- 3. a) Classify anti-psychotic agents. Write in brief about atypical anti-psychotics.b) Write a note on d-Tubocurarine.
- 4. a) Classify anti-ischemic agents. Write the pharmacology of organic nitrates.b) Write a note on calcium channel blockers.
- 5. a) Write a note on thromboxane-A₂ and cetirizine.b) Write a note on serotonin.
- 6. a) Explain in brief about elimination and concept of linear pharmacokinetic.b) Write the physiological role of nuclear receptors.
- 7. a) Describe the pharmacology of adrenaline.b) Write a note on sodium valproate and lithium carbonate.
- 8. a) Explain about the haematinicsb) Write a note on 5-HT antagonists.



FACULTY OF PHARMACY

M. Pharmacy (Pharmacology) I – Semester (PCI) (Suppl.) Examination, Aug. 2019	
Subject: Pharmacological Toxicological Screening Methe	ods – I
Time: 3 Hours Max	x.Marks:75
Note: Answer any Five questions. All questions carry equal m	arks
1. a) Define and discuss principles and applications of bioassays	(7)
b) Discuss briefly about production and applications of transgenic animals	s (8)
2. List out and explain in detail any two screening methods of following class	ses of drugs
a) Sympathomimetics)
b) Anti-psychotics	(8+7)
3. a) Write a note on IAEC	(7)
b) Name the screening methods for nootropics. Explain any two models	(8)
4. List out and explain in detail any two screening methods of following classe	es of drugs
a) Anti-asthmatics	
b) Diuretics	(8+7)
5. Discuss about screening methods of anti-inflammatory drugs	(15)
6. List out and explain in detail any two screening methods of following classe	es of drugs
a) Anti-anginal drugs	
b) Multiple sclerosis	(8+7)
7. Discuss about screening methods of anti-diabetic drugs	(15)
8. a) Discuss about screening models of immunomodulators	(7)
b) Discuss about immunoassay of digoxin	(8)

SNVPMV Library



CODE NO: 13147/PCI

FACULTY OF PHARMACY

M. Pharmacy (Common Paper for all Specialization) I – Semester

(Main & Backlog) Examination, January 2019

Subject : Modern Pharmaceutical Analytical Techniques

Time: 3 Hours

Max. Marks: 75

No	ote: Answer any Five Questions. All Questions Carry Equal Marks.	
1)	a) With a neat labeled diagram explain UV/Visible instrumentation.	8
	b) Briefly explain the electronic transitions with examples	8
2)	a) Explain the factors affecting vibrational frequencies in IR.	8
	(b) Write the sampling methods in IR spectroscopy.	7
3	(a) Briefly explain the source of AAS.	8
	(b) List and explain the interferences.	5
	(c) List some metals that can be analysed by AAS.	2
4	(a) Explain NMR instrumentation.	8
	(c) Briefly explain spin-spin coupling with a suitable example.	7
5	(a) What is the principle of MS. With a neat labelled diagram briefly explain the	
	components of MS instrumentation.	8
	(b)Explain Quadrupole and time of flight analysers in detail.	7
6.	(a) What are the column efficiency parameters?	7
	(b) List and explain any 2 GC detectors.	8
7.	Explain the principle and application of capillary electophoresis. Give a labelled diagram	
	to indicate the components of the instrument.	
8	(a) Discuss the principle, instrumentation working and application of	

- a. Paper electrophoresis
- b. Gel electrophoresis

7+8



FACULTY OF PHARMACY

M. Pharmacy (Pharmacology) I – Semester (PCI) (Main & Backlog) Examination, February 2019

Subject: Cellular and Molecular Pharmacology

Time: 3 Hours

100

Max. Marks: 75

Note: Answer any five questions. All questions carry equal marks.

1	 a) Explain structure and function of cell organelles and genome organization. b) Explain how cell cycle will be regulated? 	8 7
2	 a) What do you understand about secondary messenger? b) Write descriptive notes on tyrosine kinase and nuclear receptors. 	8 7
3	Explain in detail various types of intracellular signaling pathways (Cyclic AMP, MAOK, JAK and STAT).	15
4	a) Write a note on principle and application of genomic tools. b) What do you understand about DNA electrophoresis?	8 7
5	a) Write a note on gene mapping and cloning of disease gene. b) Write a note on metabolomics and proteomics.	8 7
6	a) Explain in detail various types of gene transfer techniques. b) Write a descriptive note on gene sequencing and micro array technique.	8 7
7	a) Write a descriptive note on glucose uptake and calcium influx assay. b) Explain various types of cell culture techniques.	8 7
8	 a) Write a note on principle and application of various cell viability assays. b) Write a note on Biosimilars. 	10 5

Code No: 13155/PCI

FACULTY OF PHARMACY

M. Pharmacy (Pharmacology) I–Semester (PCI) (Main &Backlog) Examination, February 2019

Subject: Pharmacological Toxicological Screening Methods - I

Time: 3 Hours	Max.Marks:75
Note: Answer Any Five Questions. All Questions Carry Equal Marks	\mathbf{i}
 a) What are different types of bioassays? Discuss about quantal bioassay b) Discuss about role of animals in experimental pharmacology. 	/s. (7) (8)
 2. List out and explain in detail any two screening methods of following class Drugs a) Anti-epileptics b) Nootropics 	es of (8+7)
3. a) Discuss about anesthesia and euthanasia of experimental animals.b) Discuss alternatives to animal screening methods.	(7) (8)
 4. List out and explain in detail any two screening methods of following class of drugs a) Anti-dyslipidemics b) Anti-ulcers 	ses (8+7)
5. Discuss about screening methods of analgesics.	(15)
 6. List out and explain in detail any two screening methods of following class of drugs a) Diuretics b) Anxiolytics 	ses (8+7)
7. Discuss about screening methods of anti-hypertensive drugs.	(15)
8. a) Discuss about screening models of immunosuppressant drugs.b) Discuss about immunoassay of insulin.	(7) (8)



FACULTY OF PHARMACY

M. Pharmacy (Pharmacology) - I Semester (PCI) (Main & Backlog) Examination, January 2019

Subject: Advanced Pharmacology-I

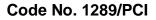
Time: 3 Hours

2

Max.Marks:75

Note: Answer any five questions. All questions carry equal marks.

1.	a) Write a note on significance of protein binding.b) Describe in detail about mechanism of drug action.	7 8
2.	 a) Discuss the pharmacology of acetylcholine. b) Explain in brief about role of dopamine transmission in CNS. 	8 7
3.	a) Classify anti-Parkinson agents. Write in brief about L-DOPA and carbidopa. b) Write a note on morphine.	(2+8) 5
4.	 a) Classify anti-diuretics. Write the pharmacology of furosemide. b) Write a note on ACE inhibitors. 	(2+6) 7
5.	a) Write a note on prostacycline and ondansetron. b) Write a note on kinins.	(4+4) 7
6.	a) Explain in brief about phase - II metabolism and Active transport. b) Write the physiological role of ion-channel receptors.	(4+4) 7
7.	a) Describe the pharmacology of phenylephrine. b) Write a note on diazepam and fluoxetine.	7 (4+4)
8.	a) Explain about the fibrinolytics. b) Write a note on opioid autacoids	7 8



(5)

FACULTY OF PHARMACY

M. Pharmacy (Common to All) I-Semester (PCI) (Suppl.) Examination,

August 2018

Subject: Modern Pharmaceutical Analytical Techniqu	les		
rs	Max.	Marks:	75

Time: 3 Hours

Note: Answer any five questions. All questions carry equal marks.

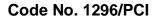
- 1 (a) Discuss the instrumentation of double beam UV visible spectrophotometer with a neat labeled diagram. (10)
 - (b) What is Isobestic point? Explain with a labeled UV spectrum giving tow examples.
- 2 (a) Compare the instrumentation and working a dispersive and foruier transform IR spectrometers. Write the advantages and disadvantages of the two techniques. (10)
 - (b) Draw a schematic IR spectrum for any one compound and indicate the absorption wave number regions for any four functional groups in the compound. (5)
- 3 (a) Explain

/ =/ •	
(i) Chemical shift and factors influencing chemical shift.	(6)
(ii) Spin-spin coupling and coupling constant.	(6)

- (b) Draw a schematic HNMR spectrum for any one compound and explain the followina:
 - (ii) Nature of protons (iii) Number of protons (3) (i) Chemical shift values
- 4 (a) Discuss the theory and principle of mass spectroscopy and explain the instrumentation and working of mass spectrometer with a neat labeled diagram. (10)
 - (b) What is fragmentation? Explain the following by taking a simple example (i) Fragmentation peaks (ii) Molecular ion peak (iii) Base peak (5)
- (a) Discuss the theory of HPLC. Describe the instrumentation and working 5 of HPLC with a neat labelled diagram. (10)
 - (b) Draw a schematic HPLC chromatomgram and explain (i) Retention time (ii) Resolution (iii) Peak Asymmetry (5)

6 (a) Discuss the theory and principle of electrophoresis. Explain the method of capillary electrophoresis and its applications with examples. (12)(3)

- (b) What is isoelectric focusing?
- 7 (a) Discuss the theory and principle of Gas chromatography. Explain the instrumentation and working of Gas chromatography and explain various stationary and mobile phases used in GC. (11)
 - (b) How non voralile compounds can be analysed by GC. Explain the technique with few examples? (4)
- 8 Write a note on : (a) Flame emission spectroscopy
 - (6) (b) Instrumentation and application of Porescence spectroscopy (9)



FACULTY OF PHARMACY

M. Pharmacy (Pharmacology) I-Semester (PCI) (Supple.) Examination,

August 2018

т	Subject: Advanced Pharmacology - I ime: 3 Hours Max. Mar	'ks: 75
	Note: Answer any five questions. All questions carry equal marks.	
1	(a) Write a note on passive and active transport of drug absorption.(b) Describe in detail about G-Protein Coupled Receptors.	4+4 7
2	(a) Discuss the pharmacology of adrenaline.(b) Explain in brief about NANC.	8 7
3	(a) Classify anti-epileptic agents and write in brief about any two drugs used i epilepsy.(b) Write a note on opioid receptor.	n 2+8 5
4	(a) Classify antihypertensive agents. Write the pharmacology of propranolol.(b) Write a note on heparin and clopidogrel.	(2+6) (4+3)
5	(a) Explain the pharmacology of histamine.(b) Write a note on antihistamines.	8 7
6	(a) Explain in brief about phase-1 metabolism and protein binding.(b) Write the physiological role of enzyme linked receptors.	(4+4) 7
7	(a) Describe the pharmacology of atropine.(b) Write a note on COMT inhibitors and atypical antipsychotics.	7 (4+4)
8	(a) Explain the pharmacotherapy for heart failure.(b) Write about the physiology of hyperlipedimia and drugs used in this condition.	7 (4+4)

SNVPMV Library

1

FACULTY OF PHARMACY

M. Pharmacy (Pharmacology) I-Semester (PCI) (Suppl.) Examination, August 2018

Subject: Pharmacological and Toxicological Screening Methods – I

Time: 3 Hours

V

Max. Marks: 75

Note: Answer any five questions. All questions carry equal marks.

1	Discuss experimental animal models to evaluate the test drug for learning and memory.	(15)
2	Describe the preclinical screening procedures for the following: (a) Analgesics (b) Anti-asthmatics	(7) (8)
3	Write short notes on: (a) Advantages of transgenic animals in screening techniques (b) Euthanasia of experimental animals	(8) (7)
4	Define hypertension. List out the methods available to induce hypertension and describe three models in the screening of antihypertensive agent.	(15)
5	Explain the in vivo and in vitro screening methods for immunomodulatory activity	y.(15)
6	Describe the screening methods used to evaluate a compound for (a) Antipyretic activity (b) Anti-inflammatory activity	(6) (9)
7	Describe screening methods for the evaluation of a compound for (a) Antidiabetic activity (b) Anti ulcer activity	(8) (7)
8	Discuss the in-vitro and in-vivo techniques for screening of Anticancer agents.	(15)

Code No. 1298/PCI



FACULTY OF PHARMACY

M. Pharmacy (Pharmacology) I-Semester (PCI) (Supple.) Examination, August 2018

Subject: Cellular and Molecular Pharmacology

Ti	me: 3 Hours	Max. Marks: 75
	Note: Answer any five questions. All questions carry equal	l marks.
1	(a) Describe about the gene mapping and sequencing techniques.(b) Write a note on siRNA.	(5+5) 5
2	(a) Discuss in brief about G proteins and cAMP.(b) Write a note on ligand gated ion channel receptors.	(5+5) 5
3	(a) Explain about the restriction enzymes.(b) Write a note on ELISA and Western Blotting technique.	7 (5+3)
4	(a) Describe in detail about genetic variations in drug transporters .(b) Write a note on nutrigenomics.	10 5
5	(a) Explain the various types of cell culture techniques.(b) Write a note on cell viability assays.	8 7
6	(a) Explain in detail about intrinsic and extrinsic pathway of apoptosis.(b) Write the structure and functions of cell membrane.	15
7	(a) Describe in brief about micro-array technique and PCR.(b) Write the clinical applications of immunotherapeutics.	(5+5) 5
8	(a) Explain the principle and applications of flow cytometry.(b) Write a note on biosimilars and glucose uptake assays.	6 (5+4)



170117885013

Code No. 1147/PCI

FACULTY OF PHARMACY

M. Pharmacy (Common to All) I-Semester (PCI) (Main) Examination, February 2018

	Tebruary 2010	
ime:	Subject: Modern Pharmaceutical Analytical Techniques Max. Marks	: 75
	Note: Answer any five questions. All questions carry equal marks.	-
1	(a) Derive the expression for Beer-Lambert law and explain the deviations with examples.(b) Explain the solvent effect with examples.	(9 (3)
	 (c) Discuss about the principle and functions of monochromators in UV spectrophotometer. 	(3)
2	(a) Draw schematic IR spectrum for any one compound and indicate the absorption wave numbers regions for any four functional group in the comp	ound.
	 (5) (b) Explain various kinds of IR vibraitonal modes and their energy levels. (c) Explain the sampling methods for liquids and solid samples for taking IR 	(5)
	spectra.	(5)
3	 (a) Explain the principle and instrumentation of NMR spectroscopy. (b) Draw a schematic HNMR spectrum for any one simple compound and 	(10)
-	explain the following (i) Chemical shift values (ii) Nature of protons (iii) Number of protons	(5
4	 (a) Explain about the Ionisation techniques – electron impact, chemical ionisation FAB and MALDI and their advantages and disadvantages. (b) What are Isotopic peaks and how they are identified. What is the importance isotopic peaks? 	(14
5	 (a) Discuss the theory of HPLC. Describe the instrumentation and working of H with the help of a neat labeled diagram. (b) Draw a schematic HPLC chromatogram and explain (i) Resolution, 	HPLC (10)
	(ii) tailing (iii) peak symmetry	(5)
6	(a) Discuss the theory and principle of electrophoresis. Explain the method of electrophoresis and its applications with examples.	(12)
	(b) What is isoelectric focusing?	(3)
7	(a) Discuss about various types of detectors used in gas chromatography.(b) Explain about moving boundary electrophoresis with required labeled	(11)
	diagram.	(.)



FACULTY OF PHARMACY

M. Pharmacy (Pharmacology) I-Semester (PCI) (Main) Examination, February 2018

Subject: Pharmacological and Toxicological Screening Methods - I

Time:	3 Hours	

Max.	Marks:	75
------	--------	----

Note: Answer any five questions. All questions carry equal marks.

1	 (a) Describe in detail about regulations for laboratory animal care as per CPCSEA guidelines. (b) Define Bioassay. Discuss the principle involved in bioassay. 	(10) (5)
2	Define Parkinsonism. Enlist the models available to screen drugs for Parkinson and explain any two methods.	ism (15)
3	Describe the preclinical screening procedures for the following: (a) Anti ulcer (b) Anti-asthmatics	(7) (8)
4	Describe the screening methods for the evaluation of the following activities of a compound (a) Antiarrythmics (b) Hepatoprotective drugs	(8) (7)
5	Describe the screening methods used to evaluate the therapeutic activity of the following: (a) Drugs for Alzheimer's disease (b) Antiepileptics	(8) (7)
6	Define immunoassay. Outline principles of immunoassay and describe different types of immunoassays.	(15)
7	List out the methods available to induce inflammation and describe the use of acute and chronic model in the screening of anti-inflammatory agents.	(15)
8	What is diabetes? List out the methods available for induction of diabetes experimentally. Discuss streptozotocin induced method for the screening of antidiabetic agents.	(15)

SNVPMV Library



M. Pharmacy (Pharmacology) I-Semester (PCI) (Main) Examination, February 2018

Subject: Advanced Pharmacology - I

Time: 3 Hours

00

Max. Marks: 75

Note: Answer any five questions. All questions carry equal marks.

1	Discuss about the pharmacokinetics of Linear and non-linear component models.	15
2	(a) Discuss the pharmacology of acetylcholine.(b) Explain in brief about GABA receptors.	8 7
3	(a) Classify anti-depressants and write about any two drugs used in anxiety.(b) Write a note on paracetamol.	(2+8) 5
4	(a) Classify diuretics. Write the pharmacology of furosemide and spironolactone.(b) Write a note on coagulants and fibrinolytics.	(2+6) (3+4)
5	(a) Explain the pharmacology of serotonin.(b) Write the therapeutic uses of 5-HT antagonists.	8 7
6	(a) Explain in brief about BBB and drug transporters.(b) Write a note on G-Proteins.	(4+4) 7
7	(a) Discuss the patho physiology of Arrthymya. Write about the pharmacology a toxicology of two drugs used in Arrythmyia.(b) Discuss the pathophysiology of hyperlipedimia. Write about the pharmacology of any two drugs used in hyperlipedimia.	nd (7 ½) (7 ½)
8	(a) Describe the MOA, adverse effects and therapeutic uses of ACE inhibitors.(b) Explain the physiological role of prostacycline and bradykinin.	7 (4+4)



FACULTY OF PHARMACY

M. Pharmacy (Pharmacology) I-Semester (PCI) (Main) Examination, February 2018

Subject: Cellular and Molecular Pharmacology

Time: 3 Hours

0

Max. Marks: 75

Note: Answer any five questions. All questions carry equal marks.

1	(a) Describe the structure and functions of any four cell organelles.(b) Write a note on apoptosis.	8 7
2	(a) Discuss in brief about JAK-STAT Pathway and MAP kinase pathway.(b) Write a note on nuclear receptor.	(5+5) 5
3	(a) Describe the various types of gene delivery techniques.(b) Write a note on PCR and SDS-PAGE.	8 (4+3)
4	(a) Describe in detail about genetic variations in drug metabolism .(b) Write a note on metabolomics.	10 5
5	(a) Explain about the basic equipments used in cell culture lab.(b) Write a note on calcium influx assays.	10 5
6	(a) Explain any two gene sequencing techniques.(b) Write a note on nitric oxide and cGMP.	(4+4) (4+3)
7	(a) Describe the various types of cloning vectors.(b) Write a note on immunotherapeutics.	9 6
8	(a) Explain the principle and applications of flow cytometry.(b) Write a note on biosimilars and glucose uptake assays.	6 (5+4)